



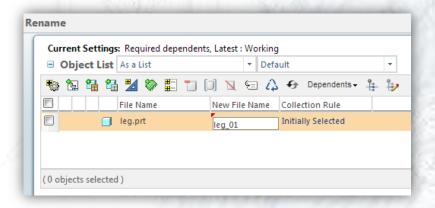
Customizations for Windchill®





Simple Rename

- Synchronize CADName, Name and Number on Rename
- Enter only Filename in Rename dialog window
- Value of Filename is passed to Number and Name



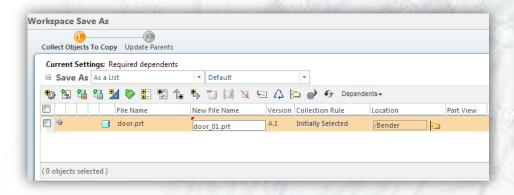


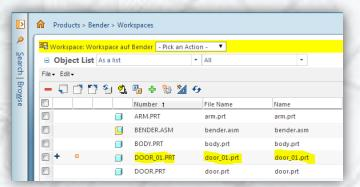




Simple Save As

- Synchronize CADName, Name and Number on Save As
- Enter only Filename in Save As dialog window
- Value of Filename is passed to Number and Name



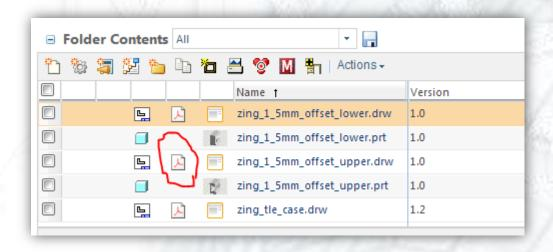






1-click Drawing Access

- Open drawing representation with just one mouse click
- Icon for representation is available in column Format Icon
- Useful for additional representations like pdf or dxf

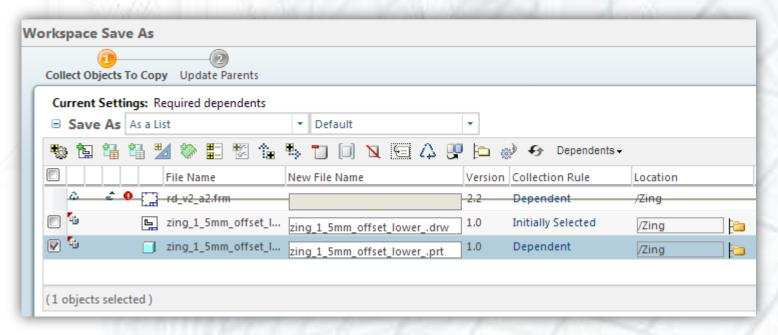






Exlude drawing frame on Save As

- OOTB, during Save As the drawing frame is included
- When not removed manually, the frame gets copied as well
- This feature excludes the frame automatically from Save As actions

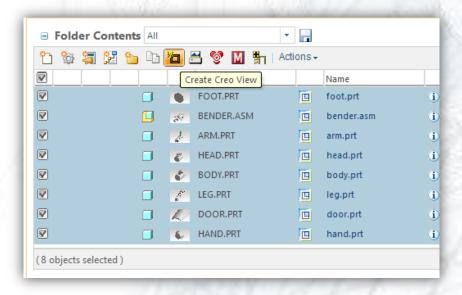


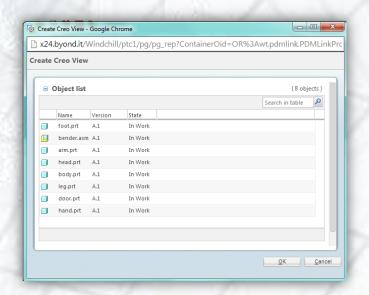




Multi Object Publish

- Send multiple objects to the publisher
- Useful when publish is not active on check in
- Objects are collected in a wizard



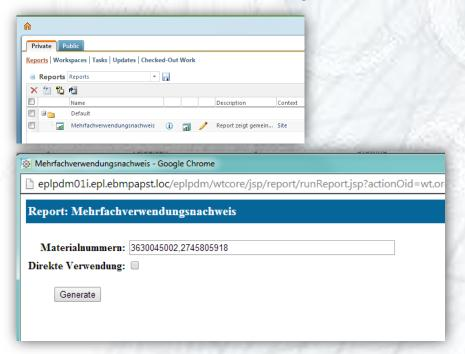


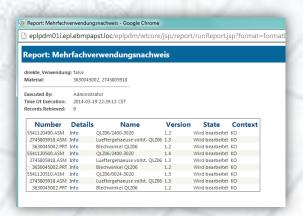




Common Used By Report

- Report shows common usage of more than one object
- Shows common usage in same level or different level in tree
- Available on Home Reports screen



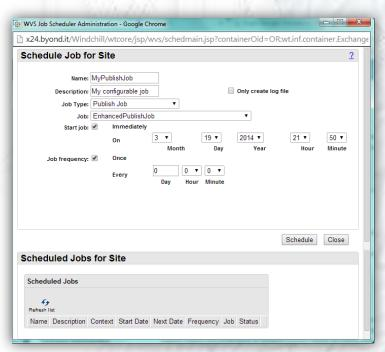






Enhanced Publish Job

- Lets you control what you like to publish
- Publish objects based on lifecycle states, object types, timeframes, ...
- Integrated in Windchill's WVS Job scheduler, configurable via Preferences









Purge Representations Job

- Purge vizualization data from database
- Configurable options timeframe, object types, latest iterations and versions
- Integrated in Windchill's WVS Job Scheduler

